

Commodity Insights

Macroeconomic Overview

China's economic targets include ~5% GDP growth and a 4% fiscal deficit-to-GDP ratio (30-year high) in 2025. The government will also double its consumer subsidy program for automobiles/household goods to RMB 300B, prioritizing consumer spending. This continues a proactive policy approach, emphasizing moderately loose monetary policy and a bias for early policy implementation to offset external uncertainties. Accelerated policy rollout is expected.

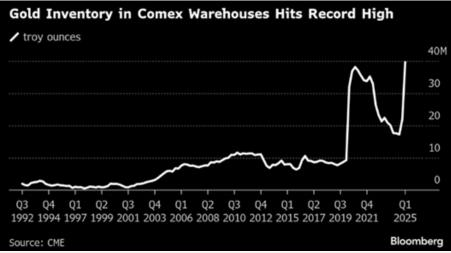
The recent moderation in U.S. data may be partly due to the impact of extreme weather and natural disasters, but the overall economy remains relatively stable. In the labor market, the DOGE layoffs data is expected to continue affecting employment figures in the coming months. Ongoing monitoring of the impact of trade policies and geopolitical developments on the economy is warranted.

Gold

TD Securities forecasts that gold prices are expected to exceed \$3,000 per ounce by 2025, driven by factors such as trade policy uncertainty, Federal Reserve monetary policy, and strong physical gold purchases, and they suggest that a price consolidation around \$2,800-\$2,850 per ounce would present a buying opportunity.

Additionally, gold inventories at the New York Commodity Exchange reached a record high of 39.7 million ounces, the highest since 1992, fueled by rising prices and arbitrage opportunities, while China's official gold reserves increased for the fourth consecutive month in February, totaling 73.6 million ounces, and February saw the largest inflow into gold ETFs since March 2022, with a notable rise in North American demand, indicating strong bullish sentiment in the gold market.

In the medium to long term, if U.S. economic data shows significant weakness, it is expected that the monetary policy easing will gradually accelerate, which may lead to a reallocation of funds into gold. This suggests that gold prices still have upward potential. Ongoing physical purchases by central banks, trade policy uncertainties, and continued inflows into gold ETFs are likely to provide further support for gold prices.



Data source : Bloomberg terminal




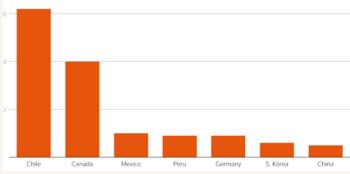
Copper

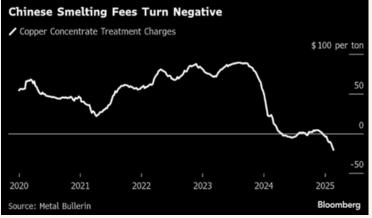
The market focus remains on the Trump administration's subsequent tariff policies, leading to volatile copper prices. JPMorgan expects China's copper demand growth to slow this year but remain around 2.5% YoY. Outside of China, the base forecast is for demand growth to further rebound from 1.7% YOY in 2024 to 3.4% in 2025, supported by more electrical grid and utility demand.

Goldman Sachs anticipates a 25% tariff rate, similar to those imposed on steel and aluminium, which would increase domestic U.S. copper prices but have a limited impact on global supply. The tariffs are expected to incentivize the restart of domestic smelters and increase scrap utilization, potentially reducing U.S. copper imports within 2-3 years. Supply increases from new mines exploration are not expected until around five years later

Top U.S. copper suppliers in 2024







Data source : By David Lawder, ITC trade map calculations based on the US Census Bureau Data

Data source : Bloomberg terminal

Lithium

According to the Chinese Ministry of Industry and Information Technology, China's production of battery-grade lithium carbonate increased by 45% YoY in 2024. Additionally, research firm Rho Motion has released its latest quarterly outlook, forecasting EV sales to reach 21.6 million units globally in 2025, with growth rates exceeding 20% in both Europe and China. Also noted that despite the European Union's tariffs on Chinese vehicles, BYD's sales have continued to grow since the implementation of a 17% tariff in last October.

The prevailing market dynamics continue to be characterized by a supply-heavy, demand-constrained environment. Low-cost producers have maintained their capacity expansion efforts, suggesting persistent downside risks to pricing. From a longer-term perspective, the current cycle has resulted in the build-out of significant supply-side capacity, lead to price will predominantly fluctuate within a defined trading range.

+852 28032207 7502A, 75/F, ICC,1 Austin Road West, Kowloon, Hong Kong www.gmasset.com.hk

Disclosure of Information: Investing involves risks, including the loss of principal. The price of fund units can go up or down, and past performance does not indicate future returns. The value of the fund may be very volatile and can decline significantly in a short period. Investors should read the fund's prospectus and product data summary before investing to understand the details and risk factors associated with the fund. You should not rely solely on this information to make any investment decisions. Investors should note that the Zijin Global Fund ("Fund") invests in equity securities, which are subject to market risks. The prices of these securities may fluctuate due to factors including but not limited to changes in market sentiment, political and economic environments, regional or global economic instability, as well as fluctuations in exchange rates and interest rates. The fund may purchase financial derivatives for hedging or investment purposes, which carry risks such as counterparty/credit risk, liquidity risk, valuation risk, volatility risk, and over-the-counter trading risk. Hedging may become ineffective during market reversals, leading to significant losses for the fund. The fund is not authorized by the Hong Kong Securities and Futures Commission and does not accept subscriptions from retail investors in Hong Kong, except for professional investors as defined under the Securities and Futures Commission. If making an offer to any person in any jurisdiction is illegal, this document should not be considered as an offer or invitation to such persons. Gold Mountains Asset Management Limited ("the Company") is not responsible for the fund's profits or losses beyond the duties of an investment manager and does not guarantee any minimum returns. Investors should carefully read the private placement memorandum before subscription. The Company cannot guarantee the accuracy of the information and opinions contained in this material and is not liable for any loss arising from the use of this material.